

OPELIKA CITY

SCHOOL SYSTEM SNAPSHOT: 2020 EDITION* 300 Simmons Street | Opelika, AL 36801 | (334) 745-9700

Superintendent Board Members Dr. Mark Neighbors

Dr. J. Kevin Royal, Chuck Beams, Antione T. Harvis, Tipi Miller, Patsy Boyd Parker

By the Numbers

	Schools ¹	9
V ₁	Students/ADM ²	4,628
×	Free & Reduced Lunch	67%
	Community Eligibility Program	46%
	Number of Route Buses ³	27
•	State-Funded Buses ⁴	44%
	Students Bused	1,716
Å	Full-Time Employees	584
'''	Teachers	319
	Principals/ Assistant Principals	15
	Counselors	12
	Librarians	9
	Other Certified Employees	12
	Support Personnel	217

¹ Schools with enrollment, including Alternative and Career Technical Education



\$3,517,463

Cost of One Month's Operation 5

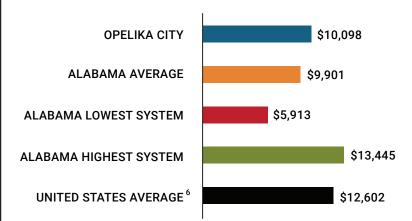


2.96

Number of Months Reserve Balance

Compare Your School System

Total Per-Pupil Expenditures (PPE)



Opelika City

Per Pupil Expenditures

Federal PPE Rank 69
State PPE Rank 131
Local PPE Rank 18



Per Pupil Expenditures among 137 systems

OVERALL SYSTEM RANK 50

² Average Daily Membership

 $^{^{\}rm 3}$ Data collected in FY16 and used for FY18 funding

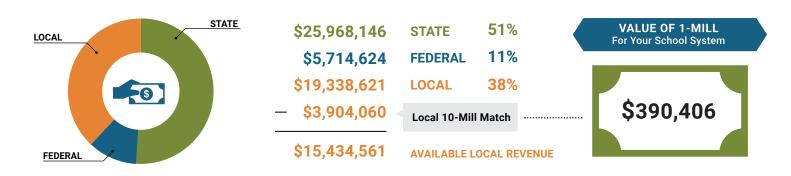
 $^{^{\}rm 4}$ Percent of school system bus fleet renewal eligible for state funding

 $^{^{\}rm 5}$ Calculation excludes Transportation Fleet Renewal and Public School Fund Capital Outlay

⁶ 2017-2018 NEA Rankings of the States

School System Revenue

How was your school system funded?1

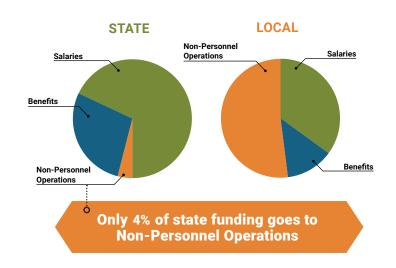


School System Spending

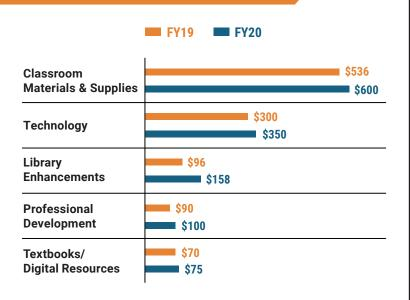
How did your school system spend state & local dollars?

	STATE SPENDING ^{2,3}	LOCAL SPENDING ²
Salaries	\$18,744,323	\$4,816,091
Benefits	\$7,503,108	\$1,797,268
Non-Personnel Operations	\$1,030,077	\$6,983,536
TOTAL	\$27,277,508	\$13,596,895

Revenues and expenditures may contain nominal variances



Instructional Support



Educational Advancement & Technology Fund



⁴These one-time supplemental funds may be used for repairs and deferred maintenance, classroom instructional supplies, insurance for facilities, transportation, technology and school safety measures.

System Debt

TOTAL DEBT⁵ **DEBT PER STUDENT** \$2,901,788 \$627

⁵The debt totals in system audit reports may differ due to audit adjustments



Sally Smith, J.D. **Executive Director**

Lissa Tucker, J.D. Director of Government Relations 43 South Jackson Street Montgomery, Alabama 36104

1-800-562-0601 | AlabamaSchoolBoards.org

² Does not include debt service or capital outlay

³ Includes 10-mill match